Surname	Centre Number	Candidate Number
First name(s)		0



GCSE

3300U20-1



WEDNESDAY, 16 NOVEMBER 2022 – MORNING

MATHEMATICS UNIT 2: CALCULATOR-ALLOWED FOUNDATION TIER

1 hour 30 minutes

ADDITIONAL MATERIALS

A calculator will be required for this examination.

A ruler, a protractor and a pair of compasses may be required.

INSTRUCTIONS TO CANDIDATES

Use black ink or black ball-point pen. Do not use gel pen or correction fluid.

You may use a pencil for graphs and diagrams only.

Write your name, centre number and candidate number in the spaces at the top of this page.

Answer **all** the questions in the spaces provided.

If you run out of space, use the additional page at the back of the booklet. Question numbers must be given for all work written on the additional page.

Take π as 3·14 or use the π button on your calculator.

INFORMATION FOR CANDIDATES

You should give details of your method of solution when appropriate.

Unless stated, diagrams are not drawn to scale.

Scale drawing solutions will not be acceptable where you are asked to calculate.

The number of marks is given in brackets at the end of each question or part-question.

In question **5**(c), the assessment will take into account the quality of your linguistic and mathematical accuracy in writing.

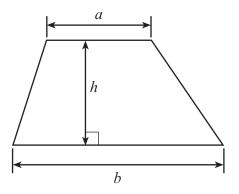
In question 12, the assessment will take into account the quality of your organisation and communication.

For Examiner's use only							
Question	Maximum Mark	Mark Awarded					
1.	3						
2.	4						
3.	1						
4.	2						
5.	7						
6.	4						
7.	2						
8.	4						
9.	2						
10.	2						
11.	3						
12.	5						
13.	9						
14.	2						
15.	2						
16.	4						
17.	4						
18.	5						
Total	65						



Formula List – Foundation Tier

Area of trapezium = $\frac{1}{2}(a+b)h$





Examiner only

1. One of the calculations below is incorrect. (a) Circle the incorrect calculation.

[1]

$$78 + 9952 = 10030$$

$$875 \div 35 = 25$$

$$3685 - 2852 = 833$$

$$452 \times 63 = 28466$$

$$89775 \div 45 = 1995$$

One of the numbers below is a multiple of 38. (b) Circle the multiple of 38.

[1]

2

19

338

388

3838

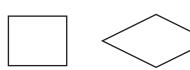
(c) Computers cost £432 each.

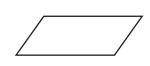
How many can be bought with £9876?

[1]


2. (a) The special name for one of the quadrilaterals below is a kite. Circle the kite.

[1]







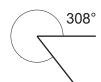


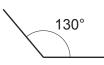
(b) One of the angles shown below is an acute angle. Circle the acute angle.

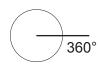
[1]












(c) One of the diagrams below shows a chord of a circle. Circle the correct diagram.

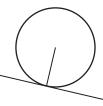
[1]



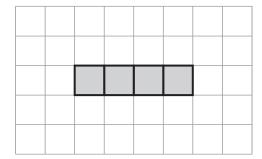








(d) Add two squares to the four shaded squares shown below so that the complete diagram forms the net of a cube. [1]



Complete the calculation below, by finding the two missing digits. 3.

[1]

5

×

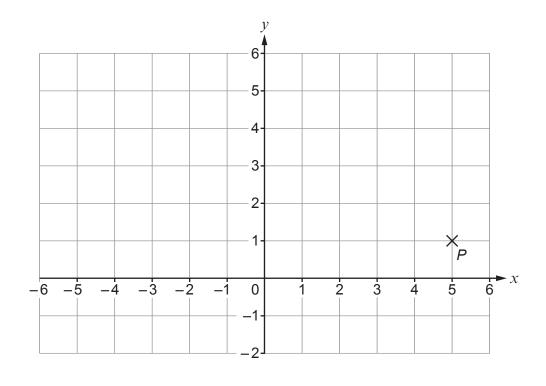
7 4

2

4

1

The point *P* is plotted on the grid below.



Steve writes the coordinates of P as 1; 5. Explain what is wrong with the way Steve has written the coordinates.

[2]

Examiner only

5.	(a)	Simplify	3a+2a-a
----	-----	----------	---------

[1]



[1]

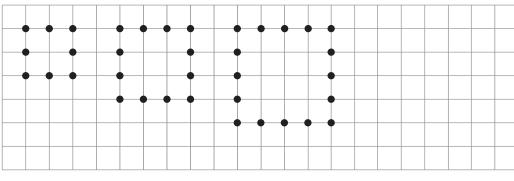


Diagram 1

Diagram 2

Diagram 3

Diagram 4

(ii)	How many dots will there be in Diagram 6?	[2]
• · · · · · · · · · · · · · · · · · · ·		
***************************************		······•

(c) In this part of the question, you will be assessed on the quality of your linguistic and mathematical accuracy in writing.

Find the value of $7v$	v + 5y when v	v = 36 and y	= 29.
You must show all y	our working.		

[2 + 1 W]



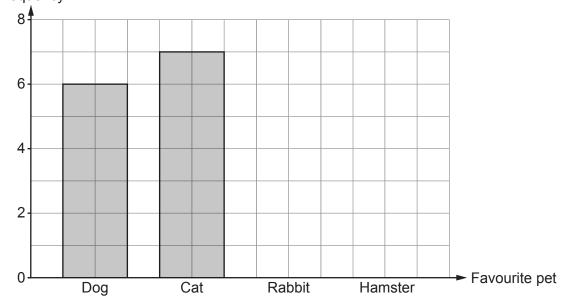
The 22 pupils in a class were asked, "What is your favourite pet?" The pets chosen by the pupils were dog, cat, rabbit and hamster. 6. Some of the results are shown in the bar chart below.

9 pupils in the class chose either rabbit or hamster. The **modal** pet is rabbit.

Complete the bar chart by drawing the two missing bars. (a)

[2]

Frequency



(b) One of these pupils is chosen at random. What is the probability that this pupil's favourite pet is a cat? [2]

© WJEC CBAC Ltd. (3300U20-1)

Turn over.

	8	
For e	numbers have an even number of factors.	Exa
	two factors: 1 and 7.	
o nas	four factors: 1, 2, 4 and 8.	
Some	e numbers have an odd number of factors.	
Find	e is one number between 14 and 20 that has an odd number of factors.	
	down all the factors of this number.	101
You r	nust show all your working.	[2]
•••••		

• • • • • • • • • • • • • • • • • • • •		

• • • • • • • • • • • • • • • • • • • •		
•••••		
	The number is	
	THE Hamber is	
	The factors of this number are	
Calcı	The factors of this number are	
Calcu		
Calcı (a)	The factors of this number are	[1]
	The factors of this number arelate each of the following.	[1]
	The factors of this number arelate each of the following.	[1]
	The factors of this number arelate each of the following.	[1]
(a)	The factors of this number are	
(a)	The factors of this number are	
(a)	The factors of this number are	



© WJEC CBAC Ltd.

(3300U20-1)

[2]

10.	Mark is	making	an 8-sided	spinner.

Shelley thinks of a number.

What is Shelley's number?

 $\frac{1}{5}$ of her number is 46.

9.

All of the sections on his spinner are identical.

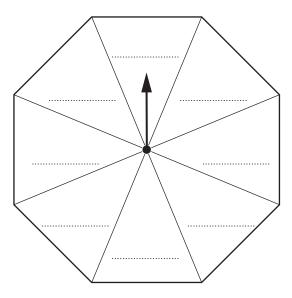
Mark is going to label each of the sections with one of three colours: blue (B), yellow (Y) or red (R).

Label the spinner below so that when the spinner is spun:

landing on red and landing on blue are equally likely

- AND
- it is **likely** that the spinner lands on yellow.

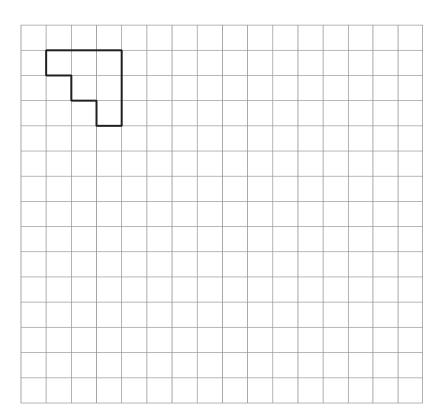
[2]





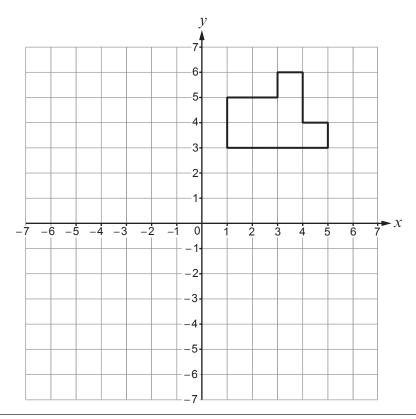
11. (a) Enlarge the shape below by a scale factor of 3.





(b) Translate the shape below 2 squares to the left and 4 squares down.

[1]





12. In this question, you will be assessed on the quality of your organisation and communication. In the diagram below, AF is a straight line.

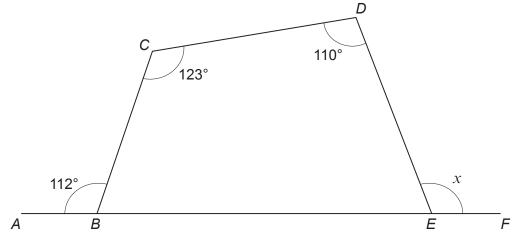


Diagram not drawn to scale

You must show all your working.	[4 + 1 OC]



13.	Laura puts 90 counters in a bag.
	Each counter is red or blue or yellow.

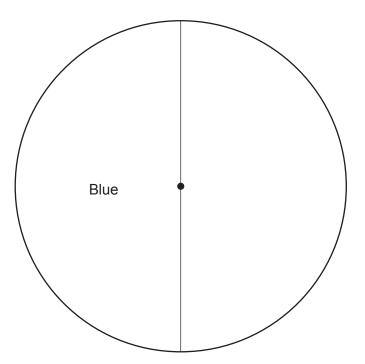
Laura wants to draw a pie chart to show the number of counters of each colour. The table below shows some of the information that she needs.

	Number of counters	Pie chart angle
Red	25	
Blue		180°
Yellow		
	Total = 90	

(a)	Complete the table. You must show all your working.	[5]
		· · · · · · · · · · · · · · · · · · ·
•····		· · · · · · · •
•		· · · · · · · •
		··········
***************************************		••••••
•••••		· · · · · · · · · · · · · · · · · · ·



(b) Complete the pie chart to show the results. [2]



(c)	Laura chooses a counter at random from the bag. Calculate the probability that this counter is either red or blue.	[2]



© WJEC CBAC Ltd. (3300U20-1) Turn over.

14.	 Find the whole number that satisfies all of the following conditions: It is a whole number between 15 and 35 inclusive. The number is a multiple of 2 but not a multiple of 4. 3 is a factor of this number, but 9 is not a factor of this number. 	[2]	examine only
	The whole number is		
15.	Calculate $\frac{15 \cdot 4^2}{14 \cdot 59 - 7 \cdot 67}$, correct to 1 decimal place.	[2]	



(a)	a) One of the pupils is chosen at random.						
	went to						
		Ysgol Aber	Ysgol Bryn	Ysgol Castell	Ysgol Dewi		
	Probability	0.08		0.2	0.28		
•••••							
• • • • • • • • • • • • • • • • • • • •							
(b)	How many of the	he 125 pupils wen	t to Ysgol Dewi?				
• • • • • • • • • • • • • • • • • • • •							
••••							

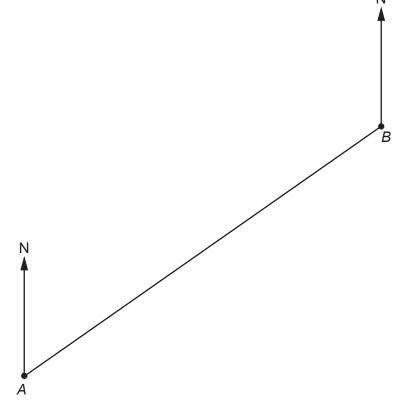
Examiner only

17	Point A and	noint <i>R</i> are	shown in	the sc	rale drawind	woled r
	i oiiit / i aiia	point D are	, OI 10 WI I II I	1110 00	one arawing	1 001011.

Point C is 35 km from point B on a bearing of 300°. (a) Complete the scale drawing to show the position of point *C*.

[2]

Scale: 1cm represents 5km



- (b)
- Use your scale drawing to calculate
 the **actual** length of *AC*, in kilometres,
 - the bearing of point *C* from point *A*.

[2]

Actual length of AC =km

Bearing of point *C* from point *A* =°



8.	(a)	Express 21.76 as a percentage of 32.	[2]	Examir only
	<u></u>			
	•••••			
	•••••			
	•••••			
	•••••			
	•••••			
	(b)	Solve $5t + 3 = 3t + 14$.	[3]	
	•••••			
	•••••			
	•••••			
	•••••			
		END OF PAPER		



Question number	Additional page, if required. Write the question number(s) in the left-hand margin.	Examine only
		7
		.
		.
		.
		·····•
		····.









