## Key stage 1

# English grammar, punctuation and spelling

### Paper 2: questions

First name	
Middle name	
Last name	

#### [BLANK PAGE]

Please do not write on this page.


#### **Practice questions**

a Circle the **full stop** below.

The classroom display is great.

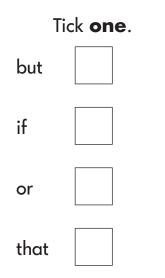
**b** Tick the correct option to complete the sentence below.

\_\_\_\_\_ going to Jasvir's party.



Tick the correct word to complete the sentence below.

It was raining heavily, \_\_\_\_\_ Fatima went out to play.





2 Circle the **adjective** in the sentence below.

The tree was taller than the house.



What type of word is underlined in the sentence below?

We saw the <u>boat</u> move across the pond.

	Tick <b>one</b> .		
a verb			
a noun			
an adjective	è		
an adverb			



4 Add **two** letters to the word <u>happy</u> to make a word that means <u>not happy</u>.

We went to a football game. Our team lost and I

was very \_\_\_happy.



Circle the **adverb** in the sentence below. 5

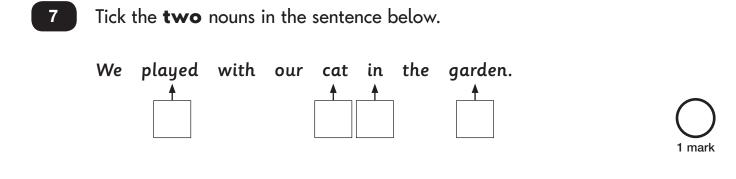
We all sang loudly in assembly.



Tick the name of the punctuation mark that should complete each sentence.

Sentence	Full stop	Question mark
When will we get to London		
When should I start cooking the dinner		
When the bell rings, it will be lunchtime		






8 Look at the parts of the words in bold.

cheer <b>ful</b>	help <b>ed</b>	hope <b>less</b>	kind <b>ness</b>
		•	

What is the name for this part of the word?



Page **7** of **16** 

l mark

Circle **one** word in the sentence below that can be replaced with 9 the word <u>if</u>.

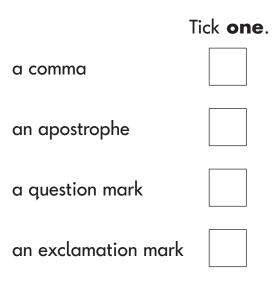
My friend and I ride our bikes to school when the

weather is good.



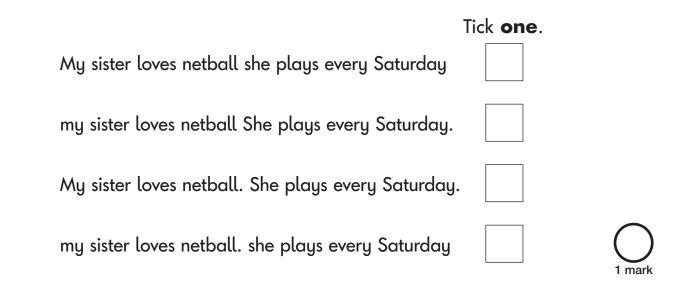
Which punctuation mark is needed in the sentence below? 10

Charlie read a story a poem and a letter.





#### Which option is punctuated correctly?



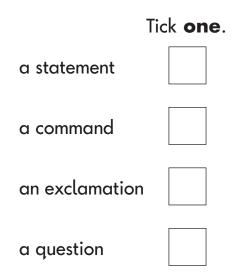
## 12 The sentence below should all be in the **past tense**.Circle **one** word that needs to be changed.

The swimming pool was closed so Ted plays in the park.



What is the sentence below? The end punctuation is covered.

What a fantastic piece of work that is



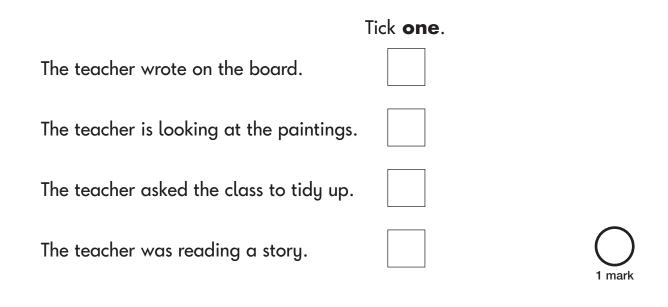


14 Circle the **verb** in the sentence below.

Lisa sticks all the pictures in her big scrapbook.



Tick the sentence that shows what the teacher is doing <u>now</u>.



16 Circle the **two** words that need a capital letter in the sentence below.

last week i visited the zoo with my brother.

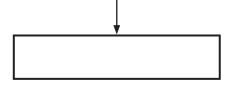
17 Circle the word that shows the sentence below is in the **present tense**.

The drink is very hot.



18 Write the words <u>could not</u> as one word, using an **apostrophe**.


The king <u>could not</u> decide which present he liked best.





Write a **command** a teacher could say at the end of playtime. 19

Remember to use correct punctuation.



#### End of test

2 marks

#### [BLANK PAGE]

Please do not write on this page.

#### [BLANK PAGE]

Please do not write on this page.



2018 key stage 1 English grammar, punctuation and spelling Paper 2: questions Electronic PDF version product code: STA/18/7978/e ISBN: 978-1-78644-635-0

#### For more copies

Printed copies of this booklet are not available. It can be downloaded from https://ncatools.education.gov.uk.

© Crown copyright 2018

#### Re-use of Crown copyright in test materials

Subject to the exceptions listed below, the test materials on this website are Crown copyright and you may re-use them (not including logos) free of charge in any format or medium in accordance with the terms of the Open Government Licence v3.0 which can be found on the National Archives website and accessed via the following link: www.nationalarchives.gov.uk/doc/open-government-licence. When you use this information under the Open Government Licence v3.0, you should include the following attribution: 'Contains material developed by the Standards and Testing Agency for 2018 national curriculum assessments and licensed under Open Government Licence v3.0' and where possible provide a link to the licence.



#### Exceptions - third-party copyright content in test materials

You must obtain permission from the relevant copyright owners, as listed in the '2018 key stage 1 tests copyright report', for re-use of any third-party copyright content which we have identified in the test materials, as listed below. Alternatively, you should remove the unlicensed third-party copyright content and/or replace it with appropriately licensed material.

#### Third-party content

These materials contain no third-party copyright content.

If you have any queries regarding these test materials, contact the national curriculum assessments helpline on 0300 303 3013 or email assessments@education.gov.uk.