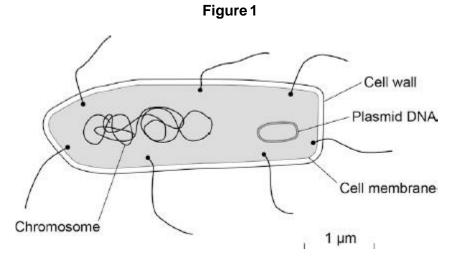
Bacteria can cause disease.

1

Figure 1 shows some features of a Salmonella bacterium.



(a) Draw **one** line from each feature of the *Salmonella* bacterium to the function.

Feature

Function

Controls the movement of substances into and out of the cell

Cell membrane

Carries genetic information

Plasmid DNA

Provides support and protection

The site of protein synthesis

(2)

(b) How is Salmonella spread between people?

Tick **one** box.

Animal bites	
Contaminated food	
Sneezing	
Sexual contact	

(c) Give **two** ways you could stop *Salmonella* from spreading.

1			
2			
Ζ			

(2)

(d) Harmful bacteria can also be useful.

Scientists are doing research to find out if *Salmonella* can be used in a vaccine to treat cancer.

The Salmonella vaccine can be injected into the blood or swallowed in a tablet.

One benefit of injecting the vaccine is that it gets to the cancer quickly in the blood.

What is another benefit?

Tick **one** box.

All cancers can be treated by the injection

It will not cause sickness and diarrhoea side effects

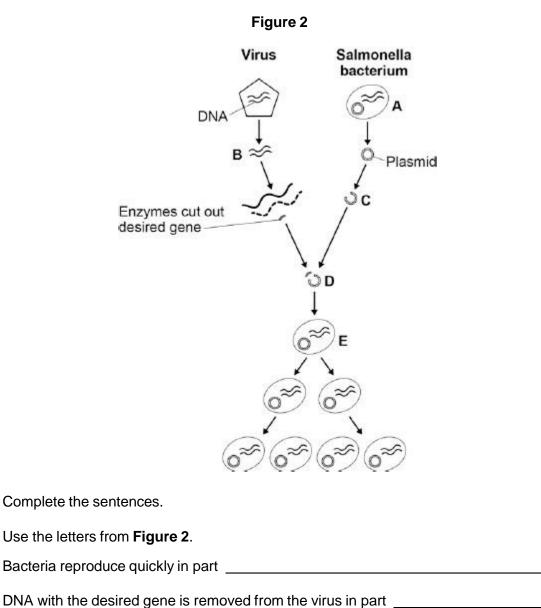
The injection is not painful to the patient

The injection introduces cancer cells into the body

	_	
	1	

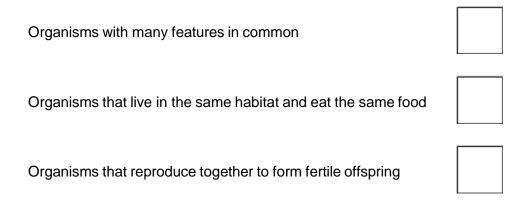


(e) The Salmonella bacterium used in the vaccine is genetically modified using part of a virus.
 Look at Figure 2.



The chosen gene is inserted into the plasmid in part _____


(3) (Total 9 marks) 2 (a) Which of the following is the **best** definition of a species? Tick (**) one** box.



(b) **Figure 1** is a photograph of the Grand Canyon.

The layers of rock contain fossils.





© Sumikophoto/iStock/Thinkstock

Scientists found five fossils of different species of animal, P, Q, R, S and T, at the positions shown in Figure 1.

(i) What is the evidence in **Figure 1** that animals **P** and **Q** were alive at the same time?



	Page

(2)

(iii) Which **two** of the following would be evidence that animal **T** may have evolved from animal **S**?

Tick (**) two** boxes.

Give the reason for your answer.

The fossils of animals **S** and **T** have many features in common, but **T** is more complex than **S**.

The fossils of animals **S** and **T** are the same size.

The fossils of animals **S** and **T** have the same skin colour.

The fossil of animal **S** was found in a deeper layer of rock than the fossil of animal **T**.

The fossil of animal **T** is more similar to the fossil of animal **R** than to the fossil of animal **S**.


(ii) Was animal **R** alive at an earlier time or at a later time than animals **P** and **Q**?







Figure 2



Squirrel **W** lives on the high ground to the south of the Grand Canyon.

Squirrel **X** lives on the high ground to the north of the Grand Canyon.

The land to the north of the Grand Canyon is about 300 metres higher than the land on the south side. The north side also has lower winter temperatures and has more rain and snow than the south side.

(i) The two species of squirrel are very similar.

Describe **one** way, which you can see in **Figure 2**, in which squirrel **X** is different from squirrel **W**.

(ii) The Grand Canyon was formed about 6 million years ago.

Explain how the two different species of squirrel could have developed from a common ancestor.

Squirrels W and X are separate species, but they are still very similar. (iii) Suggest why the two species have **not** become more different over time. (Total 14 marks)

- Some genetic disorders are caused by alleles inherited from the parents. 3
 - What are **alleles**? (a)

(1)

(2)

(6)

(b) Describe how embryos can be screened for the alleles that cause genetic disorders.

Polydactyly is a genetic disorder that leads to extra fingers or toes.
Polydactyly is caused by a dominant allele, D .
The photograph shows the hand of a person with polydactyly.

(C)

Page 9 of 26

(4)



© Adem Demir/Hemera.

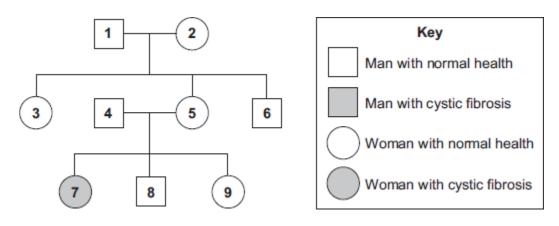
A man has polydactyly. His wife does not have polydactyly.

This couple's children have a 50% chance of having polydactyly.

Draw a genetic diagram to explain why.

- (d) Cystic fibrosis is another genetic disorder. It is caused by a recessive allele.

The diagram shows the inheritance of cystic fibrosis in one family.



(3)

Woman **5** is pregnant with her fourth child.

What is the probability that this child will have cystic fibrosis?

Draw a genetic diagram to explain your answer.

Use the following symbols.

- \mathbf{N} = allele for normal health
- \mathbf{n} = allele for cystic fibrosis

(4) (Total 12 marks) **4** The photograph shows a fossil of a prehistoric bird called *Archaeopteryx*.

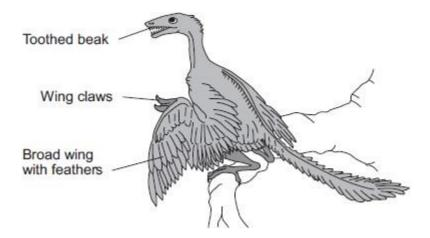


By Ghedoghedo (own work) [CC-BY-SA-3.0 (<u>http://creativecommons.org/licenses/BY-SA-3.0</u>) or GFDL (<u>http://www.gnu.org/copyleft</u> /fdl.html)], via Wikimedia Commons; By Steenbergs from Ripon, United Kingdom (Small Fishing Boat In North Sea) [CC-BY-2.0 (<u>http://creativecommons.org/licenses/by/2.0</u>)], via Wikimedia Commons.

(a) Describe **three** ways fossils can be made.

(3)

(b) The drawing shows what an *Archaeopteryx* might have looked like when it was alive. Scientists think that *Archaeopteryx* was a predator.



(i) Look at the drawing.

Write down three adaptations that might have helped Archaeopteryx to catch prey.

How would **each** adaptation have helped *Archaeopteryx* to catch prey?

Adaptation 1			
How it helps _			
Adaptation 2 _			
How it helps _			
Adaptation 3 _			
How it helps _	 	 	

(3)

(ii)	Archaeopt	eryx is no	w extinct.
------	-----------	------------	------------

5

	Give two reasons why animals may become extinct.	
	1	
	2	
		(2) (Total 8 marks)
Glypł	hosate is a herbicide.	(
Crop	plants have been genetically modified to make them resistant to glyphosate.	
(a)	Why is it an advantage to make crop plants resistant to glyphosate?	

(b) **Figure 1** shows how scientists produce genetically modified (GM) crop plants.

The scientists use a GM-bacterium that can invade plant cells.

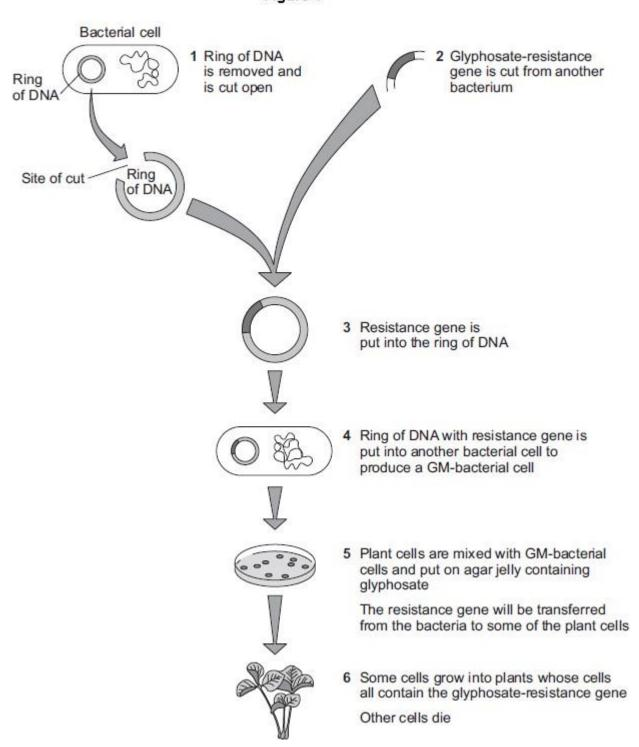


Figure 1

(i) The ring of DNA shown in **Figure 1** acts as a vector for the resistance gene.

What is the scientific name for this ring of DNA?

(ii)	At step	1 ir	Figure	1. the	rina of	DNA	is cut or	ben.
١	•••				-,				

How do scientists cut open the ring of DNA?

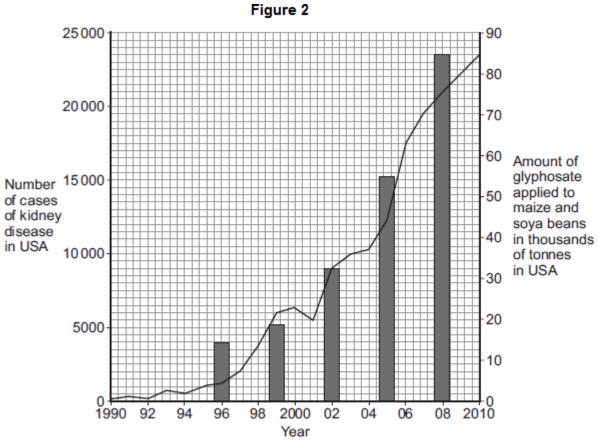
(iii) At step **5** in **Figure 1**, plant cells and GM-bacteria are put on agar containing glyphosate.

Explain why the scientists add glyphosate to the agar.

(2)

(c) Some people disagree with the use of GM herbicide-resistant crop plants.

Figure 2 shows data published on a website in 2013.



Key

Number of cases of kidney disease

- Glyphosate applied to maize and soya beans

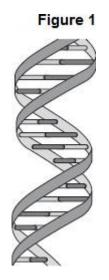
A journalist used the data to claim: 'Scientists show that GM crops cause kidney disease in humans.'

Use information from **Figure 2** to evaluate the evidence for this claim.



(4) (Total 11 marks) **6** DNA is the genetic material of human cells.

Figure 1 shows the structure of part of a DNA molecule.



(a) (i) Describe where DNA is found in a human cell.

(ii) When a cell divides by mitosis the new cells are genetically identical.

What causes the cells to be genetically identical?

- (b) Many genes have different forms called alleles.
 - A person has polydactyly (extra fingers or toes). Polydactyly is caused by a dominant allele.
 What is the smallest number of copies of the dominant allele for polydactyly that could be found in a body cell of this person?
- (1)

(2)

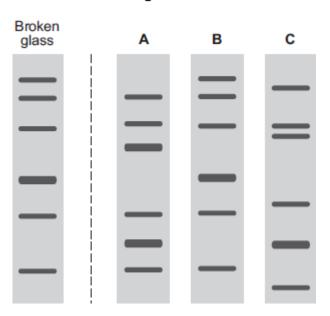
(1)

(ii) Another person has cystic fibrosis. Cystic fibrosis (CF) is caused by a recessive allele.
 How many copies of the recessive CF allele are there in a body cell of this person?

(c) A burglar broke into a house. The burglar cut his hand on some broken glass. Scientists extracted DNA from the blood on the broken glass.

The scientists analysed the DNA from the glass and DNA from three suspects, **A**, **B** and **C**. The scientists used a method called DNA fingerprinting.

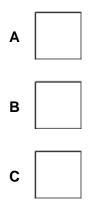
Figure 2 shows the scientists' results.





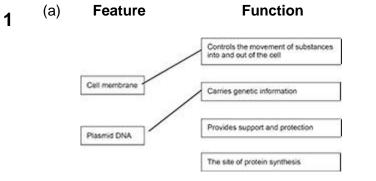
Which suspect, A, B or C, is most likely to have been the burglar?

Tick (**) one** box.



(1) (Total 6 marks)

Mark schemes



extra lines from the left negate the mark

		2
(b)	Contaminated food	1
(c)	any two from:	-
	 cook food (thoroughly) pasteurise food wash hands properly disinfect work surfaces keep raw and cooked foods separate only drink clean water 	2
		2
(d)	It will not cause sickness and diarrhoea side effects	1
(e)	Ε	1
	В	1
	D	1
		[9]

(a)	orga	anisms that reproduce together to form fertile offspring	1
(b)	(i)	fossils of ${\bf P}$ and ${\bf Q}$ in same stratum / layer / level / height	1
	(ii)	earlier – fossil in deeper layer / further down	1
	(iii)	the fossils of animals ${\bf S}$ and ${\bf T}$ have many features in common, but ${\bf T}$ is more complex that ${\bf S}$	1
		the fossil of animal ${\bf S}$ was found in a deeper layer of rock than the fossil of animal ${\bf T}$	1
(c)	(i)	X has white tail / shorter tail allow other points eg X has furrier tail / smaller feet / is furrier or W has sharper claws / W has larger claws	
		W has sharper claws / W has larger claws	1
	(ii)	two (ancestral) populations separated / isolated (by geographical barrier / by canyon / river)	1
		genetic variation (in each population) / different alleles / different genotypes / (different) mutation(s)	1
		different environmental conditions / example described allow abiotic or biotic example	1
		the better adapted survive / natural selection occurs allow survival of the fittest ignore they adapt to the environment	
		so (different / favourable) alleles / genes passed on (in each population)	1
		eventually two types cannot interbreed successfully allow to produce fertile offspring	1

2

		 (iii) any two from: environments similar / described allow example, e.g. similar predator(s) / food / climate therefore similar adaptations / features / phenotypes suit accept suitable named feature original ancestor already well adapted ignore reference to not enough time for evolution. 	
			2 [14]
3	(a)	(different / alternative) forms of a gene	
5		do not accept types of genes	1
	(b)	DNA isolated from embryo	-
	(~)		1
		(fluorescent) probe mixed with embryo DNA	1
		probe (then) <u>binds</u> with embryo DNA	1
		prose (alon) <u>barad</u> war enisiye brut	1
		(UV light) to show alleles / gene for disorder	1
	(c)	genotypes of parents and gametes correct (Man D and d , Wife d and d)	1
		allow half-size genetic diagram with only one d from wife	1
		offspring genotypes correct ($\frac{1}{2} = \mathbf{Dd}$ and $\frac{1}{2} = \mathbf{dd}$)	
		allow ecf if parental genotypes are wrong	1
		offspring phenotypes correctly assigned to genotypes	
			1
	(d)	genotypes of parents and gametes correct (N and n) allow ecf if parental genotypes are wrong	
		anow ool in paronial gonotypes are wrong	1
		offspring genotypes correct (NN, 2 × Nn, and nn)	1
		offspring phenotypes correctly assigned to genotypes;	1
			1
		correct probability = $0.25 / \frac{1}{4} / 25\% / 1$ in $4 / 1:3$, <u>only;</u>	
		do not allow '3:1'/'1:4'	1
			[12]

(a) any **three** from:

4

5

• parts of organisms have not decayed accept in amber / resin

allow bones are preserved

conditions needed for decay are absent accept appropriate examples, eg acidic in bogs / lack of oxygen parts of the organism are replaced by other materials as they decay accept mineralised or other preserved traces of organisms, eg footprints, burrows and rootlet traces allow imprint or marking of organism 3 (b) (i) teeth for biting (prey) must give structure + explanation 1 claws to grip (prey) accept sensible uses 1 wing / tail for flight to find (prey) 1 (ii) any two from: new predators • new diseases better competitors catastrophe eg volcanic eruption, meteor changes to environment over geological time accept climate change allow change in weather • prey dies out or lack offood allow hunted to extinction 2 (a) kills weeds among crops / does not kill crops 1 (kills weeds) so less competition for named factor eg light / water / ions ignore space 1 crops grow better / higher yield

1

[8]

(b) (i) plasmid

			1
	(ii)	use an enzyme	
		allow correct example	
			1
	(iii)	only some cells become GM / take up the plasmid / take up resistance gene allow idea of transfer of gene / plasmid to some plant cells from bacteria	-
			1
		GM cells survive / non-GM cells are killed	4
			1
(c)	Pro: (pos dise	itive) correlation between use of glyphosate and number of cases of kidney ase	
		allow 1 mark for justified conclusion that the claim is not justified	1
	+ an	y three from:	-
	Con		
	•	lack of controls / control group	
	•	correlation does not prove a causal link	
	•	some other factor could be the cause	
	•	accept obesity / infection no evidence that kidney patients actually consumed GM crops / crops treated with glyphosate / no evidence about amount consumed	
		or graph shows amount of herbicide not amount of GM crops grown	
	•	or graph shows data only for maize and soya / not for other (GM) crops data have been manipulated by carefully chosen scales to make it look like they coincide	
	•	data from some years is missing	
	•	no data for the dosage of herbicide used	
		allow kidney disease has been around for much longer than GM	
		crops / better diagnosis of kidney disease.	3
			5

- -

[11]

	in the nucleus allow nuclei allow mitochondria	1	
(ii)	the DNA / chromosomes / genes are replicated / copied / multiplied / doubled / duplicated allow DNA is cloned	-	
	ignore same DNA / chromosomes / genes if unqualified	1	
(i)	1 / one	1	
(ii)	2 / two	1	
В		1	[6]

6

(a)

(b)

(c)

1