AQA, OCR, Edexcel

GCSE

GCSE Maths

Inequality Graphs Answers

Name:

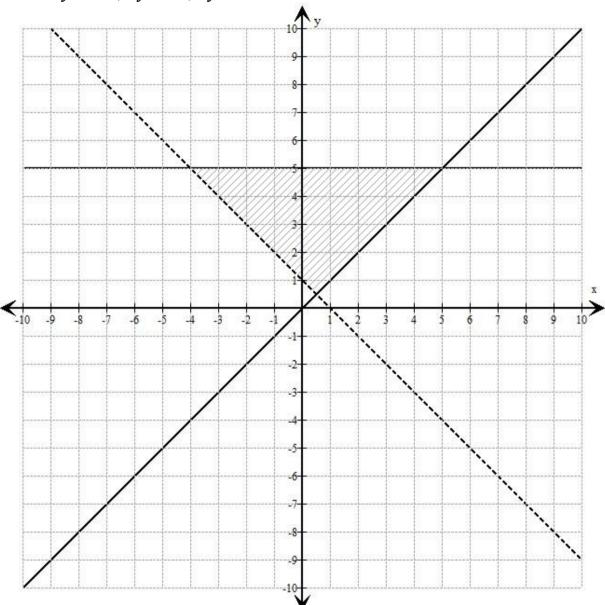


Mathsmadeeasy.co.uk

Total Marks: /16

Graphing Inequalities

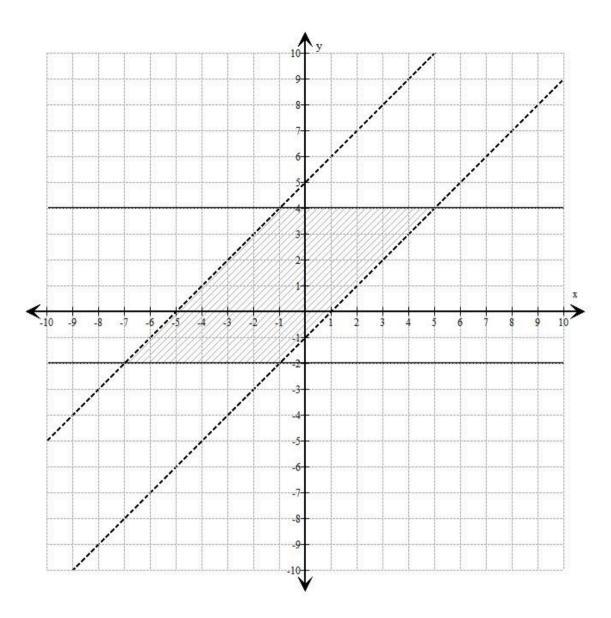
- 1. On the axes below, shade the region which satisfies all the inequalities
 - a. $y \le 5$, $y \ge x$, y > -x + 1



(4 Marks)

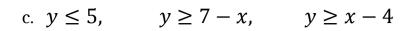
Visit http://www.mathsmadeeasy.co.uk/ for more fantastic resources.

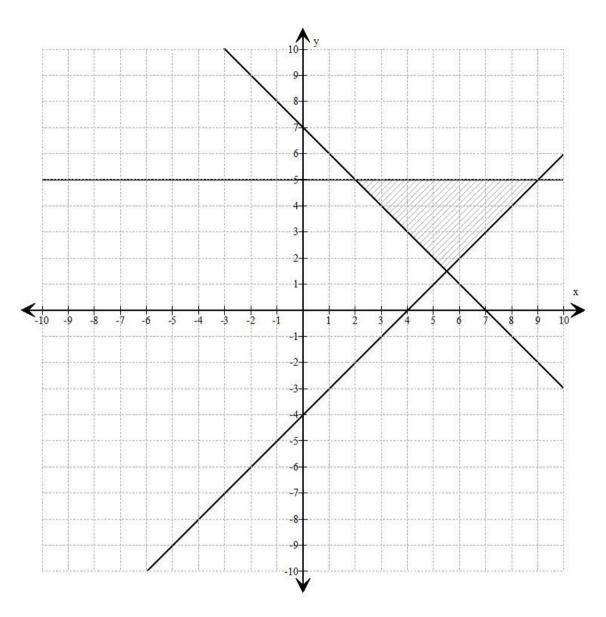
b.
$$y \le 4$$
, $y \ge -2$, $y > x - 1$, $y < x + 5$



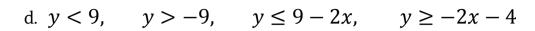
(4 Marks)

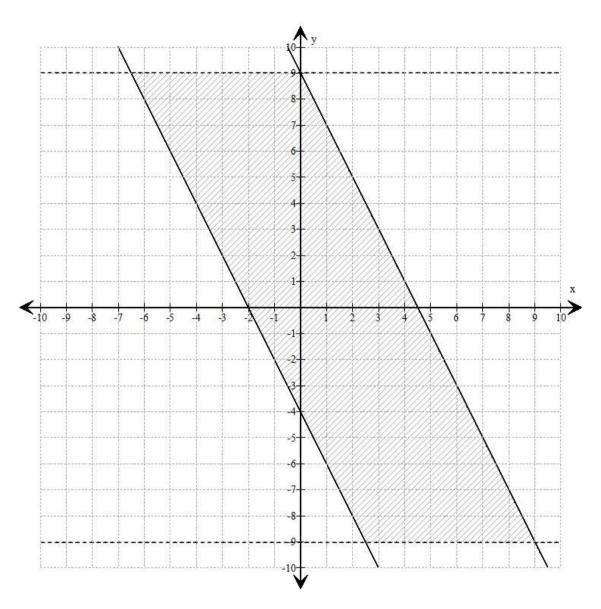
Visit http://www.mathsmadeeasy.co.uk/ for more fantastic resources.





(4 marks)





(4 Marks)