# Ma

YEAR 7

**3\_4** 

2003

# Year 7 mathematics test

# Paper 1

# Calculator not allowed

Please read this page, but do not open your booklet until your teacher tells you to start. Write your name and the name of your school in the spaces below.

First name	
Last name	
Last Hame	
School	
2011001	

#### Remember

- The test is 45 minutes long.
- You must not use a calculator for any question in this test.
- You will need: pen, pencil, rubber, ruler, tracing paper and mirror (optional).
- This test starts with easier questions.
- Try to answer all the questions.
- Write all your answers and working on the test paper do not use any rough paper. Marks may be awarded for working.
- Check your work carefully.
- Ask your teacher if you are not sure what to do.

For marker's	Total marks	
use only	Total marke	

## Instructions

### **Answers**



This means write down your answer or show your working and write down your answer.

## **Calculators**

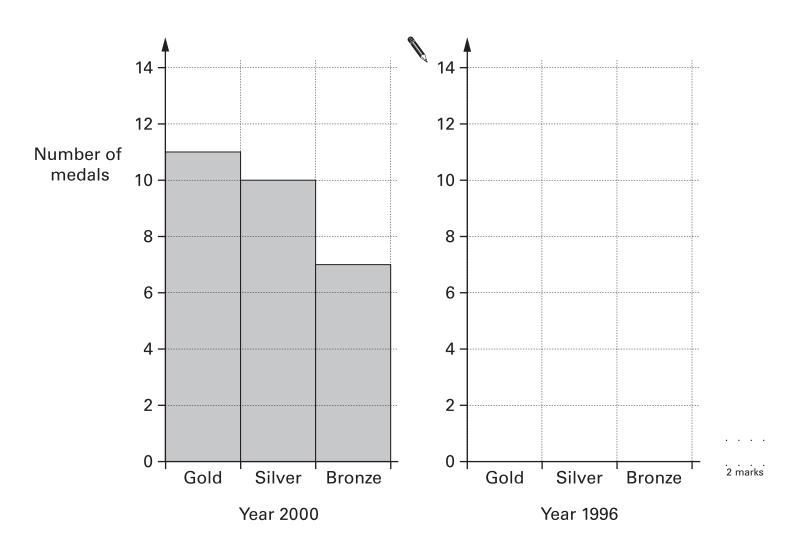


You **must not** use a calculator to answer any question in this test.

The table shows the medals that Britain won in the Olympic Games in the year 2000 and in the year 1996.

	Number of medals				
Year	Gold	Silver	Bronze		
2000	11	10	7		
1996	1	8	6		

Complete the bar chart to show the medals that were won in 1996.



Write a number in each box to make the calculation correct.



1 mark

. . . . . . 1 mark

(a) The time now is

08:55

I woke up half an hour ago.

What time was it when I woke up?



1 mark

(b) The time now is still


08:55

I must leave for school at 7.15am.

In how many minutes is that?



The pictures show all the different euro banknotes.



(a) Marco has four banknotes.

Altogether he has eight hundred euros.

What banknotes could Marco have?

Write the value of each of the banknotes.



(b) Anna also has four banknotes that total eight hundred euros.

Her banknotes are not exactly the same as Marco's.

What banknotes could Anna have?



## The grid shows the number 591

100	200	300	400	500	600	700	800	900
10	20	30	40	50	60	70	80	90
1	2	3	4	5	6	7	8	9

(a) Show the number 460 on the grid below.

100	200	300	400	500	600	700	800	900
10	20	30	40	50	60	70	80	90
1	2	3	4	5	6	7	8	9

1 mark

(b) Now show the number that is the answer to 460 ÷ 10

100	200	300	400	500	600	700	800	900
10	20	30	40	50	60	70	80	90
1	2	3	4	5	6	7	8	9



Work out the answers to these calculations.

257 + 649



. . . . . 1 mark

541 - 382

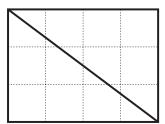


1 mark


 $23 \times 4$ 



You can draw one straight line on the rectangle to make two triangles.



(a) Draw one straight line on the rectangle below to make one square and one rectangle that is not a square.



1 mark

(b) Draw one straight line on the rectangle below to make one triangle and one quadrilateral.



8 (a) Pat saves **50p coins**.

She has saved £7.50

How many 50p coins make £7.50?



1 mark

(b) Callum saves 20p coins.

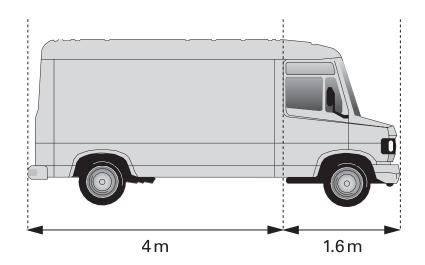
He needs £5

So far, he has saved £2.80

How many more 20p coins does he need to make £5?



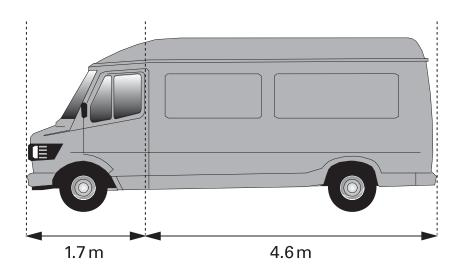
(a) Work out the total length of this van.





1 mark

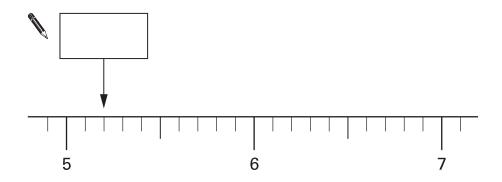
(b) Now work out the total length of this van.





10 (a) The diagram shows part of a number line.

What number is the arrow pointing to?



1 mark

(b) Now draw an arrow on the number line above to show the number that is 1.2 less than 7

1 mark

(c) Work out the answer to 6.7 - 0.8



11 (a) Mark was born on April 12th, **1990**.

How old will he be on April 12th, 2030?

	years old	 1 mark

(b) Here is the calendar for April 2030.

	April 2030							
Sun	Mon Tues Wed Thurs Fri Sat							
	1	2	3	4	5	6		
7	8	9	10	11	12	13		
14	15	16	17	18	19	20		
21	22	23	24	25	26	27		
28	29	30						

Mark's birthday is April 12th.

In 2030, on what day of the week will he have his birthday?



(c) Nisha's birthday is exactly three weeks after Mark's birthday.
On what date is Nisha's birthday?



. . . . 1 mark

Each diagram in this question is drawn on a square grid.

50% of this diagram is shaded.

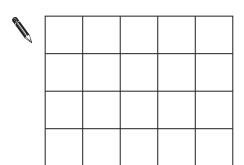


Shade 20% of each of the diagrams below.



1 mark

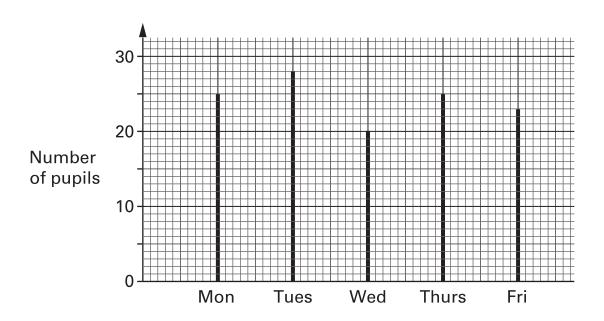




. . . . . . 1 mark

This question is about pupils in class 7Y.

The graph shows how many of these pupils were at school each day.



(a) On which days were only 25 pupils at school?



1 mark

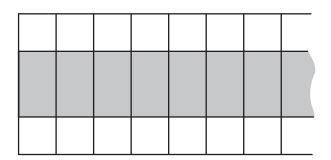
(b) On Tuesday all the pupils in class 7Y were at school.

How many of these pupils were **not** at school on Wednesday?



Kerry makes a pattern from grey tiles and white tiles.

You cannot see all of the pattern but it continues in the same way.



(a) Kerry uses 30 grey tiles.

How many white tiles does she use?



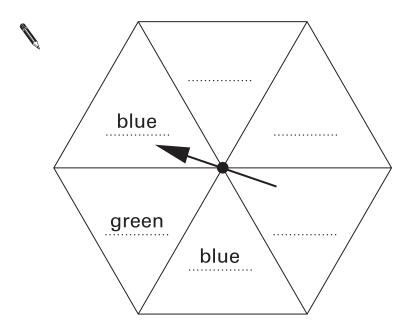
1 mark

(b) Tim makes a pattern like Kerry's but he uses 64 white tiles.

How many grey tiles does Tim use?



Write colours on this spinner so that you are more likely to spin green than you are to spin blue.



1 mark

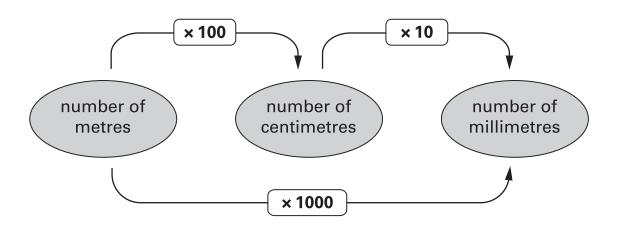
Work out 32 × 21

Show your working.

. . . . . 2 marks

Look at the diagram.

It shows how to change metres into centimetres and millimetres.



(a) Change 5 metres into centimetres.



(b) Change 9 centimetres into millimetres.



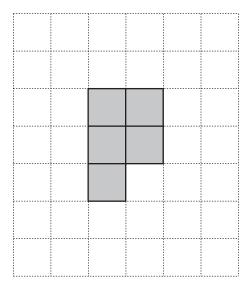
(c) Change 8000 millimetres into metres.



Look at the square grid.


Five squares are shaded to make a shape.

The shape has **no** lines of symmetry.



On the grid below, shade five squares to make a different shape.

The shape must have exactly **one line of symmetry**.



. . . . . 1 mark