Edexcel

A Level

A Level Physics

ELECTRICAL CIRCUITS: Electrical

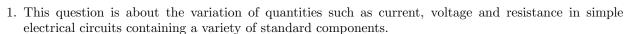
Quantities

Name:



Mathsmadeeasy.co.uk

Total Marks: /30



Total for Question 1: 11

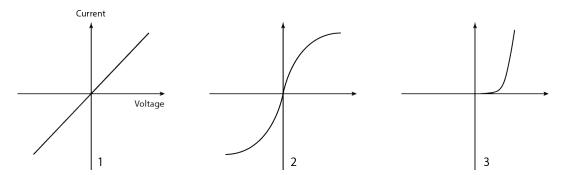


Figure 1: I-V characteristics for three different circuit components.

(a) State Ohm's Law. [1]

- (b) Assign one of the following components to each of the characteristic graphs in Figure 1: filament lamp, semiconductor diode, resistor.
- (c) Why have these been plotted on graphs of current against potential difference rather than current against electromotive force? [1]

(d) For the diode, state the value of the resistance when a backward bias is applied. [1]

(e) Sketch the following graphs:

[2]

[3]

- i. Resistance against temperature for an ntc thermistor.
- ii. Current against voltage for an ntc thermistor.

(f) The current in a filament is 8 A. In the time during which Patrick is using the lamp, 8×10^{22} electrons pass through a given point in the circuit. For how long has he been using the lamp?

2.	Frances is exploring the electrical properties of a piece of wire. She observes that: (a) for a given current, doubling the length, L , of the wire doubles the potential difference (P.D.) and the resistance, R .		
	(b) for a given P.D., doubling the wire's diameter, d , causes R to decrease by a factor of		
		Total for Question 2:	: 11
	(a) On the basis of Frances' observations, which of these relationships is true:		[3]
	i. $R \propto A$ and $R \propto L$		
	ii. $R \propto 1/A$ and $R \propto 1/L$		
	iii. $R \propto 1/A$ and $R \propto L$		
	iv. $R \propto d^2$ and $R \propto L$		
			[0]
	(b) Use this to define resistivity, ρ , in terms of d, R and L .		[2]
	(c) Figure 2 is a characteristic graph for a circuit component. Calculate the resistivity which the curves tangent has been drawn given that the component is cylindrical 8 cm and has a radius of 1.5×10^{-5} m.	at the point for has a length of	[3]

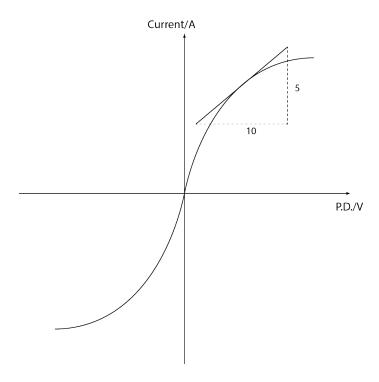


Figure 2: Characteristic graph for a particular circuit component.

(d) Explain how, using the characteristic, it is possible to deduce that, for this component, resistivity increases with temperature.

[3]

3.	When a circuit containing a filament lamp is switched on, the lamp lights up very quickly (almost
	instantaneously). However, this does not correspond to the speed at which electrons travel through the
	circuitry. In this question you will calculate the speed at which electrons move in a wire.

Venetia is building a simple circuit. Half way around, she runs out of wire of type 'A'. For the remainder, she therefore uses type 'B'. The two wires are joined with no other incoming or outgoing wires.

Total for Question 3: 5

[3]

[2]

(a) Type A has a radius of 4 mm and a resistivity of $10 \times 10^{28} \Omega m$. In contrast, type B has a radius of $4\sqrt{2}$ mm and a resistivity $5 \times 10^{28} \Omega m$. By what factor does the electron drift velocity, v, change as charge carriers move around the circuit?

(b) If the resistance is 2 Ω and the voltage reads 10 V, calculate v in each of the wire types.

4. This question is about semiconductors.

Total for Question 4: 3

(a) Which of these statements is false?

[1]

- i. Insulators have a very low band-gap energy.
- ii. Insulators have very few electrons available for conduction.
- iii. If a lot of energy is put in, insulators undergo other types of failure before they conduct.
- (b) The number of delocalised electrons in semiconductors...

[1]

- i. ... is high compared with metals.
- ii. ... increases with temperature.
- iii. ... decreases with temperature.
- (c) Which two of these statements are true?

[1]

- i. The valence band electrons in a semiconductor carry charge around the circuit.
- ii. Electrons in the conduction band have greater energy than those in the valence band.
- iii. Holes act as effective positive charges.