

Wednesday 14 June 2023 – Morning GCSE (9–1) Mathematics

J560/03 Paper 3 (Foundation Tier)

Time allowed: 1 hour 30 minutes

You must have:

the Formulae Sheet for Foundation Tier (inside this document)

You can use:

- · a scientific or graphical calculator
- · geometrical instruments
- tracing paper



									1
Please write cle	arly in	black	ink.	Do no	ot writ	e in the barcodes.			
Centre number						Candidate number			
First name(s)									
Last name									,

INSTRUCTIONS

- Use black ink. You can use an HB pencil, but only for graphs and diagrams.
- Write your answer to each question in the space provided. If you need extra space use the lined pages at the end of this booklet. The question numbers must be clearly shown.
- · Answer all the questions.
- Where appropriate, your answer should be supported with working. Marks might be given for using a correct method, even if your answer is wrong.
- Use the π button on your calculator or take π to be 3.142 unless the question says something different.

INFORMATION

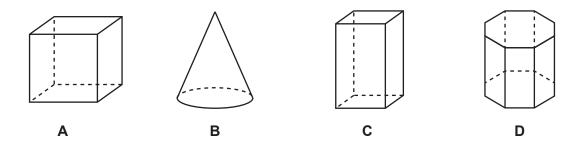
- The total mark for this paper is 100.
- The marks for each question are shown in brackets [].
- This document has 24 pages.

ADVICE

Read each question carefully before you start your answer.



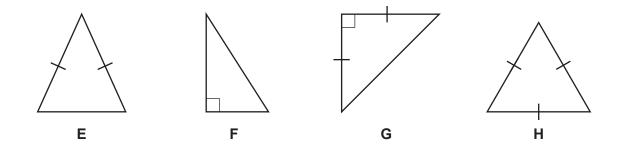
1 (a) These four solids are labelled A, B, C and D.



Write down the letter of the solid that is **not** a prism.



(b) These four triangles are labelled E, F, G and H.



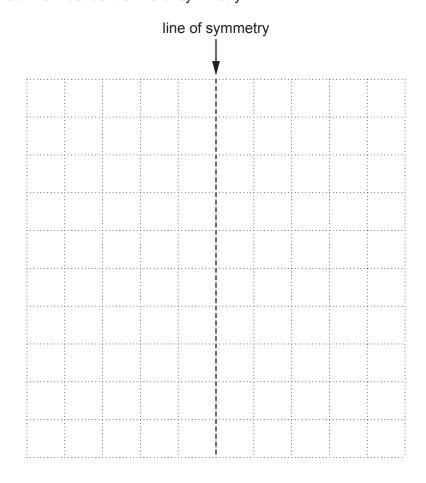
Write down the letter of the right-angled isosceles triangle.

(b)[1]

(c) A quadrilateral has

- exactly one line of symmetry and
- each angle is either acute or obtuse.

Draw a possible quadrilateral on this grid. The dashed line must be the line of symmetry.



[2]

2 The factors of 6 are 1, 2, 3 and 6. The factors of 9 are 1, 3 and 9.

(a) Use one of the symbols <, > or = to make each statement true.

(i) The number of factors of 6 the number of factors of 9. [1]

(ii) The lowest factor of 6 the lowest factor of 9. [1]

(b) Write down the highest common factor (HCF) of 6 and 9.

(b)[1]

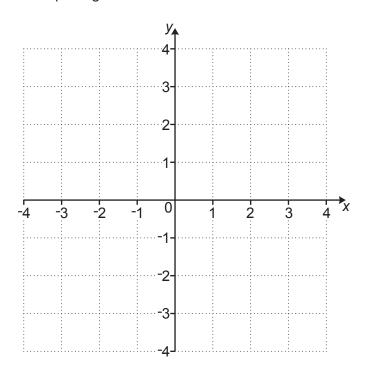
Turn over

3	(a)	Complete this prime factorisation of 100. You may not need to use all of the answer lir	nes.		
		100 = 2 × 2 ×			
					[1]
	(b)	A teacher says that the cube root of their fav	ourite	number is 5.	
		Write down the teacher's favourite number.			
	(c)	Write $\frac{29}{10^2}$ as a percentage.	(b)		[1]
			(c)	%	[1]

		5
4	(a)	A recipe for biscuits says
		Multiply the number of biscuits by 6.25 to find the number of grams of butter needed.
		Darcie uses 125g of butter.
		How many biscuits does Darcie make?
		(a)[2]
	(b)	The estimated cost of driving
		 an electric car is 68 pence per mile a petrol car is 77 pence per mile.
		Charlie expects to drive 12 000 miles next year.
		Use this information to work out how much money Charlie can expect to save next year if driving an electric car instead of a petrol car.
		(b) £[3]

© OCR 2023 Turn over

5 This is a one-centimetre square grid.



(a)	On the grid, plot point A at (-3, 3).	
-----	---------------------------------------	--

[1]

(b) The line AB joins point A to point B. Point B is at (2, 3).

Find the length of the line AB.

(b)	 cm	[1]
` '		

(c) On the grid, draw the line
$$x = 2$$
. [1]

(d) ABCD is a square that fits on the grid. Point C is on the line x = 2.

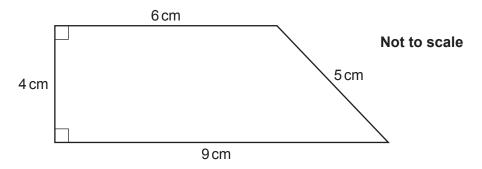
Find the coordinates of point D.

(d) D is at (.....) [2]

6	(a) Simplify.		
	(i) 3a × 4		
		(a)(i)	[1]
	(ii) $b \times b \times b \times b$		
	2 4	(ii)	[1]
	(iii) $c^2 \times c^4$		
	(h) Factoria	(iii)	[1]
	(b) Factorise.9 − 6<i>y</i>		
	3		
		(b)	[1]
		(6)	[1]
7	A student takes two tests.		
	In Test 1, the student scores 45 out of 60. Test 2 is also out of 60.		
	Work out how many marks the student needs	in Test 2	to have a mean of 70% in the two tests.
			[3]

© OCR 2023

8 (a) Work out the area of this trapezium.



(a)	(a)		cm^2	[2]
-----	-----	--	--------	-----

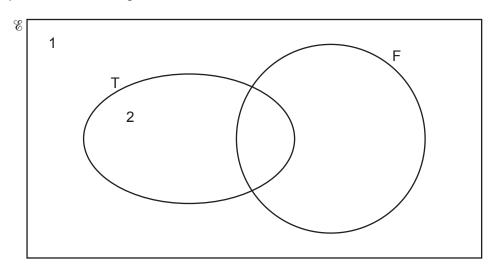
(b) The circumference of a circle, in terms of $\pi,$ is $100\pi\,\text{cm}.$

Work out the radius of the circle.

(b) cm [2]

- - (a) The elements 1 and 2 have been entered on this Venn diagram.

Complete the Venn diagram to show all of the elements.



(b) Finley picks one of the 13 elements in the universal set, \mathscr{E} , at random.

Write down the probability that the element is a member of both set T and set F.

(b)[1]

(c) Sam picks one of the 13 elements in the universal set, \mathscr{E} , at random.

Sam says

The probability the element is in set T is $\frac{6}{13}$.

The probability the element is in set F is $\frac{2}{13}$.

Therefore, the probability the element is in set T or set F is $\frac{6}{13} + \frac{2}{13} = \frac{8}{13}$.

Sam is wrong.

Explain Sam's error and give the correct answer.

Sam's error :

[2]

10	(a)	Write 18: 42 as a ratio in its simplest form.
		(a) [2]
	(b)	In a bag of sweets $\frac{1}{5}$ of the sweets are green.
		The rest of the sweets are red.
		The ratio of the number of green sweets to the number of red sweets can be written in the form $1:n$.
		Find the value of <i>n</i> .
		(b) n = [2]
	(c)	A factory has a large order for copper pipe. The factory has many machines that make the copper pipe.
		Each machine makes the same length of copper pipe in a day. 3 machines can make the copper pipe for this order in 25 days.
		Find the number of machines needed to make this order in 15 days.

(c)[3]

11 The table shows four pairs of triangles.

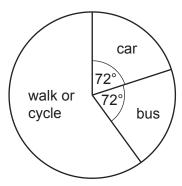
For each pair, decide whether the two triangles are mathematically similar. Write each answer, yes or no, in the second column of the table.

Triangles	Mathematically similar? (yes/no)
Not to scale 60° 70° 50°	
Not to scale	
6 cm 3 cm 6 cm	
Not to scale 3 cm 5 cm 13 cm 12 cm	
Not to scale 3 cm 70° 5 cm 10 cm	

12 A school has 540 students.

This pie chart shows the way that all 540 students travel to the school.

Each student either walked or cycled or travelled by bus or travelled by car.



(a) Work out how many of the 540 students travel to the school by car.

(~)	7	,
a	 ĮŪ	•

(b) The number of students who walk is three times the number who cycle.

Work out the sector angle for the students who walk to school. You do **not** need to draw this on the pie chart.

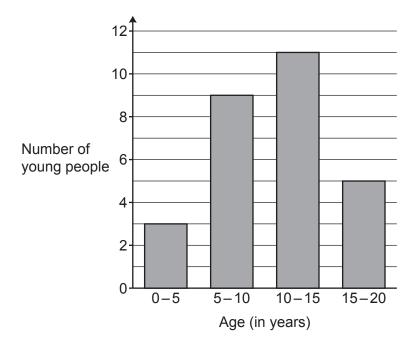
13 (a) $2a = \sqrt{b}$ where b is a positive integer from 8 to 17.

	Given that <i>a</i> is a positive integer, find its value. You must show your working.	
	(a)	a =[2]
(b)	How would your answer to part (a) change if a wa	as only described as an integer?
		[1]

© OCR 2023 Turn over

14	(a)	Sundip plans to share some money so that
		• Mia gets $\frac{1}{2}$
		 Sara gets ²/₅ Nina gets ¹/₇.
		Will Sundip's plan work? Give a reason and show working to support your decision.
		because
		[2]
	(b)	Sundip gives Mia and Sara the fractions of the money that she planned. Mia gets £320.
		Work out how much money Sara gets.
		(b) £[2]

15 Alex draws a bar chart to show the age of the young people attending a youth club.



Make one criticism of Alex's bar chart.

 	 	 	[1]

16 (a) Write these numbers in order, starting with the smallest.

$$2.4 \times 10^{2}$$

$$1.3 \times 10^{3}$$

$$2.4 \times 10^2$$
 1.3×10^3 4.9×10^{-1} 9.5×10^1

(b) Work out.

$$5\times 10^2 + 4\times 10^3$$

Give your answer in standard form.

(b)[2]

17	The	e number of people watching a football match i	s 3000	00, correc	t to the neare	est thousand.	
	(a)	Complete the error interval for <i>n</i> , the number	of peo	ple watch	ning the footb	all match.	
			(a)			≤ <i>n</i> < 3050	00 [1]
	(b)	The number of people watching a rugby mate	ch is 30	0500, cor	rect to the ne	arest hundred	d.
		Show that fewer people could be watching th	e rugb	y match tl	han the footb	all match.	[2]
			Ü	•			
18	Rea	arrange this formula to make <i>k</i> the subject.					
		2k – h					
	ι —	ZN 11					
							[2]

					17		
9		pag contains 150 counters. se counters are either red or yellow.					
	(a)	Riley picks They do th		nter from the bag, reco	ords its colo	ur, and replaces it.	
		Here are F	Riley's r	esults.			
		Red	LM				
		Yellow	IIII				
		Use Riley'	s result	s to work out how ma	ny red coun	ters are likely to be	in the bag.
					(a)		red counters [3]
	(b)	Ling uses	the sar	ne bag of counters an	d picks the	counters in the same	e way.
		Here are l	₋ing's re	esults.	_		
		Red	m	LM II			
		Yellow	m	III			
				s to estimate the prob			
		Use Ling's	i results		ability of cho	osing a red counter	from the bag
				as a fraction in its sin		oosing a red counter	from the bag.
							from the bag.
							from the bag.
							from the bag.

© OCR 2023 Turn over

......[1]

20 New cars reduce in value once they have been bought.

Zayn buys a new car for £17000.

They see this table in a magazine.

Year	Loss in value compared to the start of the year
Year 1	15%
Year 2	10%

Zayn says

According to this table, the value of my car will be £12 750 at the end of Year 2.

Show that Zayn is **not** correct.

[4]

21 The length of a word is classed as short, medium or long depending on the number of characters in the word.

This table shows the percentage, in terms of *x*, of each word length found in a book.

Length of word	Percentage (%)
Short	2 <i>x</i> + 5
Medium	3 <i>x</i> – 1
Long	х

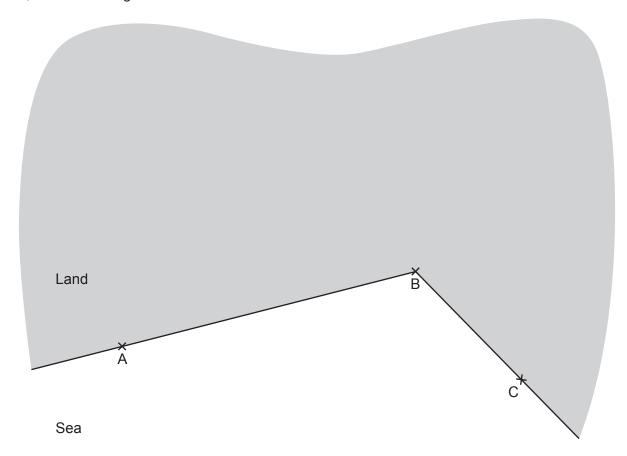
Find the percentage of words in this book which are classed as short words. You must show your working.

%	[5]

© OCR 2023 Turn over

22 The diagram represents a coastline.

A, B and C are lighthouses.



A boat is

- the same distance from A and B
- the same distance from AB and BC.

Using a ruler and compasses only, construct the position of the boat. Label the position of the boat clearly.

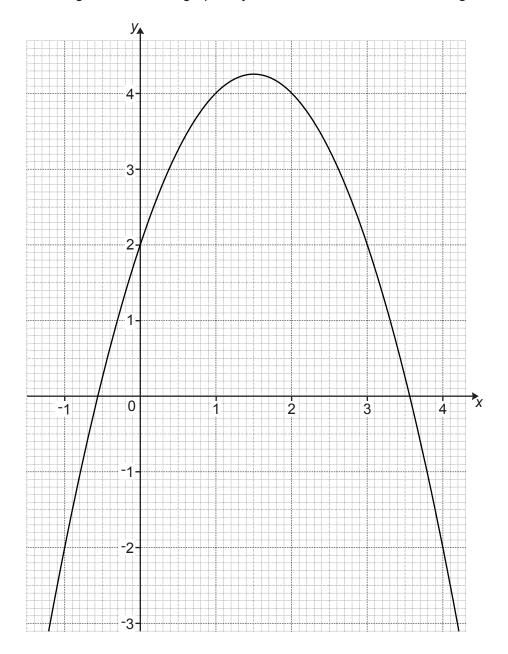
[5]

23	At th	he end of each year, a driver records how many kilometres they have driven.	
		021, they drove 18% more kilometres than in 2020 . 022, they drove 25% more kilometres than in 2020 .	
	In 2	022, they drove 3500 km.	
	(a)	Kai says	
		I can work out how many kilometres were driven in 2020 by reducing 3500 by 25%. $3500 \times 0.75 = 2625$ km.	
		Explain why 2625 is not the correct number of kilometres driven in 2020.	
			[1]
	(b)	Calculate the number of kilometres driven in 2021.	

(b) km [4]

© OCR 2023 Turn over

24 The diagram shows the graph of $y = kx - x^2 + 2$, where k is an integer.



(a) Show that k = 3.

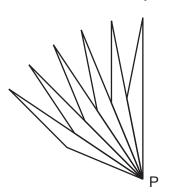
(b) Use the graph to solve $3x - x^2 + 2 = 3$. Give your answers to **1** decimal place.

(b) $x = \dots$ or $x = \dots$ [2]

[2]

25 Taylor designs a logo using isosceles triangles joined at a central point, P.

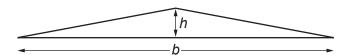
This is the start of Taylor's design.



Not to scale

The completed design will have rotational symmetry, order 60 about point P.

Each triangle has base, b, and height, h, measured in mm.



Not to scale

Calculate h when $b = 40 \, \text{mm}$.

Give your answer correct to 1 decimal place.

..... mm [4]

ADDITIONAL ANSWER SPACE

must be cle	arly shown in the margin(s).



Copyright Information

OCR is committed to seeking permission to reproduce all third-party content that it uses in its assessment materials. OCR has attempted to identify and contact all copyright holders whose work is used in this paper. To avoid the issue of disclosure of answer-related information to candidates, all copyright acknowledgements are reproduced in the OCR Copyright Acknowledgements Booklet. This is produced for each series of examinations and is freely available to download from our public website (www.ocr.org.uk) after the live examination series.

If OCR has unwittingly failed to correctly acknowledge or clear any third-party content in this assessment material, OCR will be happy to correct its mistake at the earliest possible opportunity.

For queries or further information please contact The OCR Copyright Team, The Triangle Building, Shaftesbury Road, Cambridge CB2 8EA.

OCR is part of Cambridge University Press & Assessment, which is itself a department of the University of Cambridge.